





With Steel Clip



(A)

(c)

(E)

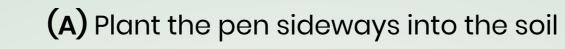
Made from 🛟 **Recycled** paper

Contains a Seed that can grow

free-flowing **Dry ink**

PEN PLANTING INSTRUCTIONS

Use The Pen Untill Refill Is Over



(B) Do not plant it straight

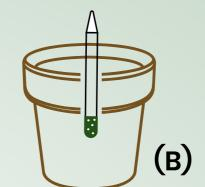
Note : Pen should not be planted deep into the soil. The soil in the pot should be loosely filled

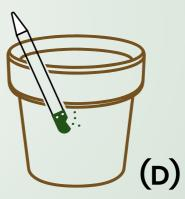
(C) Place the plant pot under sunlight and care for them by watering it regularly

(D) The capsuel gets dissolved and begins to expose

(E) After 5 to 7 days, seeds begin to germinate and sprout

(F) After 10 to 15 days the sprout grows into a plant.













www.stolt.in